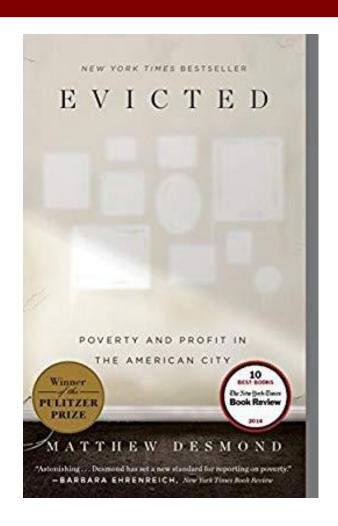
Dallas Public Library June 21, 2019






Stating the obvious

If you have a home And you are evicted You are then homeless

Until you can get into a new home











Metros with highest eviction rates

Metro	Eviction Rate =	Poverty Rate ('16)	Foreclosure Rate ('07-'08)
Memphis, TN	6.1%	19.4%	5.1%
Phoenix, AZ	5.9%	15.0%	5.9%
Atlanta, GA	5.7%	13.1%	5.1%
Indianapolis, IN	5.6%	13.3%	6.0%
Dallas, TX	5.6%	12.7%	3.3%
Las Vegas, NV	5.5%	14.2%	9.2%
Louisville, KY	5.3%	12.7%	4.6%
Houston, TX	5.0%	14.8%	4.0%
Virginia Beach, VA	4.9%	11.4%	3.4%
Cincinnati, OH	4.8%	12.6%	5.4%

Sources: AL 2017 Renter Survey; Census; AL calculations.



"The majority of poor renting families in America now devote over half of their income to housing costs."

Matthew Desmond & Rachel Tolbert Kimbro, Eviction's Fallout: Housing, Hardship, and Health

Found in culturemap, Dallas

- Renters who lack a college education are more than twice as likely to face eviction as those with a four-year degree.
- Black households face the highest rates of eviction, even when adjusting for education and income levels.
- Regardless of marital status, households with children are twice as likely to face eviction as households without children.

What is a "Living Wage" for Dallas?

1 Adult \$11.71 per hour

1 Adult, 1 Child \$23.99 per hour

1 Adult, 2 children \$27.59 per hour

Dallas - average rental costs


Studio \$752

1 Bedroom \$896

2 Bedroom \$1113

Dallas Public Library June 21, 2019





Randy Mayeux

Randy Mayeux
Dallas Texas
firstfridaybooksynopsis.com

